Blue Ridge Mountain EMC

2018 Annual Report

Executive Summary

et me begin by thanking our membership for your steadfast support of Blue Ridge Mountain EMC (BRMEMC). This year marks the 80th anniversary of your co-op. During the past 80 years, we have faced many challenges, resulting in many changes. However, amid those changes, providing safe, reliable electric service with a commitment to excellence has always been and continues to be our primary objective. BRMEMC's pioneers provided the foundation for our success today, and it is our responsibility to do the same for future generations.

In this year's Annual Report, we are providing an update on the operations of your EMC, along with financial information for the 2017 calendar year.

During 2017, BRMEMC experienced several large outages that affected members throughout our fivecounty service territory. Tropical Storm Irma and Winter Storm Benji caused significant damage to our system. Fortunately, the dedication and determination of the BRMEMC workforce was able to minimize members' outage times.

Despite the storms this year, your EMC constructed more than 36 miles of new power lines while maintaining 6,000 miles of existing distribution lines and nearly 40 miles of transmission lines. Your cooperative owns and maintains 10 distribution substations and one transmission switching station.

One notable project completed in 2017 was the rebuild and upgrade of the Blairsville distribution substation. In addition, our engineering and operations staff completed a four-year work plan, which schedules and lists all necessary construction planned across the electric network over that time period. This work plan includes new line extensions, additional substations and source upgrades, and any system improvements necessary to support continued growth.

In 2017, we added approximately \$9,379,500 in new electric and broadband plant, resulting in a total plant value as of December 2017 of more than \$257 million. This past year, we also added 735 electric meters,

giving us a year-end total of 52,342 connected meters. Our meter growth rate continues to outpace the national metrics, which I see as a strong indicator of the growth and prosperity in the territory we serve.

In addition to providing electric services, BRMEMC continues to offer several other value-added services. We supply broadband



Anniversary

General Manager Jeremy Nelms

to more than 7,000 of our members. The BRMEMC staff has worked diligently the past two years to increase the subscriber count where our broadband infrastructure already exists. This effort has been so successful that we are now comfortable with rolling out fiber extensions to new, previously unserved areas on the system.

More information on broadband will be shared during the next budget year. Similar to when electric lines were installed in the 1930s and 1940s, the installation of broadband services across our system will take years. But helping to bridge this digital divide is the right thing to do for Blue Ridge EMC's members.

In 2017, BRMEMC entered into a strategic marketing partnership with EMC Security to offer home and commercial security services. I am encouraged that this partnership will prove fruitful, both for EMC Security and BRMEMC members.

Finally, I want to express my appreciation to BRMEMC's Board, management, and employees for their commitment to meeting the needs of our membership. We are proud of the past 80 years and look forward to many bright years ahead! We hope to see you at the Annual Meeting on Saturday, Sept. 8, 2018, at the Union County Fine Arts Facility in Blairsville, GA.



Balance Sheet

Utility Plant	2016	2017		
Electric Plant in Service\$	250,764,851	\$ 257,362,537		
Construction Work				
in Progress\$	2,156,733	\$ 5,249,931		
Accumulated Provision	, ,	, ,		
for Depreciation\$	76,851,291	\$ 82,621,225		
Net Utility Plant\$	176,100,293	\$ 179,991,243		
Non-Utility Property\$	0	\$ 0		
Investments in Associated				
Organizations\$	4,956,731	\$ 3,992,508		
Current Assets				
Cash—General and Temporary				
Cash Investments\$	489,393	\$ 6,107,835		
Accounts Receivable\$	4,133,491	\$ 4,902,663		
Materials and Supplies\$	1,544,821	\$ 1,431,681		
Prepayments\$	126,206	\$ 404,093		
Other Current Assets\$	5,036,142	\$ 5,174,782		
Total Current Assets\$	11,330,053	\$ 18,021,054		
Deferred Debits\$	2,546,252	\$ 3,467,011		
Total Assets\$	194,933,329	\$ \$205,471,816		

Equities	2016		2017	
Memberships\$	275,421	\$	285,454	
Equity in Co-op\$	58,112,331	\$	63,920,404	
Total Equities\$	58,387,752	\$	64,205,858	
Long-term Debt\$ Other Non-Current	112,855,106	\$	116,221,054	
Liabilities\$	4,170,362	\$	3,495,090	
Current Liabilities				
Notes Payable\$	0	\$	0	
Accounts Payable\$	9,592,675	\$	10,067,887	
Consumers' Deposits\$	4,230,235	\$	4,194,283	
Accrued and Withheld Taxes\$ Accrued Interest-	975,600	\$	1,542,209	
RUS, CFC and FFB\$	4 245 484	\$	5,602,402	
Other\$		چ \$		
Total Current Liabilities\$,	۹ \$	127,210 21,533,991	
Deferred Credits\$	21,737	\$	15,823	
Total Equities and Liabilities\$	194,933,329	\$ 205,471,816		

Statement of Revenue and Expense

	2016	2017		2016	2017
Operating Revenue\$	86,065,902	\$ 84,893,526	Net Operating Margins\$	3,492,909	\$ 1,939,815
			Non-Operating Margins\$	557,255	\$ 3,035,492
Operating Expense and Interest	t		Other Comprehensive Income \$	(307,200)	\$ 960,800
Cost of Power\$	54,697,217	\$ 53,512,081			
Distribution Operations\$	3,316,388	\$ 3,054,559	Net Margins\$	3,742,964	\$ 5,936,107
Distribution Maintenance\$	5,708,367	\$ 6,410,031			
Consumer Accounts\$	2,845,139	\$ 2,951,480	Earnings Reinvested in System:		
Consumer Service and			Beginning of Year\$	54,102,757	\$ 58,112,331
Information\$	893,348	\$ 1,212,908			
Administrative and General\$	2,497,004	\$ 2,875,538	Prior Year's Adjustments\$	266,610	\$ (128,034)
Depreciation\$	7,299,742	\$ 7,559,516		,	
Taxes\$	634,455	\$ 699,436	Earnings Reinvested in System:		
Interest\$	4,681,333	\$ 4,678,162	End of Year\$	58,112,331	\$ 63,920,404
Total Operating Expense and Interest\$	82,572,993	\$ 82,953,711	Paid Back to RUS, CFC, FFB and CoBank\$	4,245,484	\$ 5,602,402

Numbers reflect calendar year totals.

Meters Served

30,000

40,000

1997

2002

2007

2012

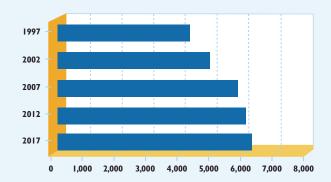
2017

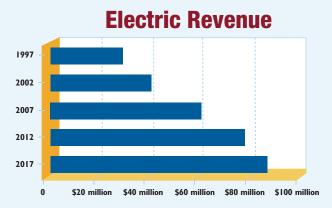
0

10,000

20,000

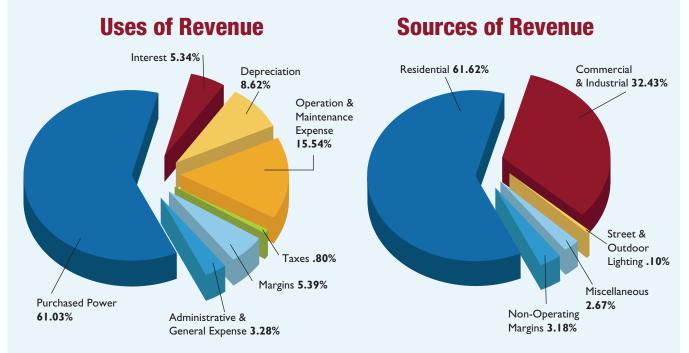






60.000

50,000



Numbers reflect calendar year totals.

BRMEMC Annual Meeting



Saturday, September 8, 2018

Union County Schools Fine Arts Center 926 Panther Overlook Blairsville, GA

Registration: 8 a.m. to 10 a.m.

Business session: 10 a.m.

Entertainment: The Union County High School Jazz Band and Chamber Choir

> Free door prizes Grand prize drawing: Flat-screen TV

BRMEMC Board of Directors Voting Information

Voting by Mail

- Every BRMEMC member will receive a ballot by mail.
- Follow carefully the voting instructions on your ballot.
- Make sure to use the return envelope provided in your Ballot Packet. DO NOT bring your ballot to the BRMEMC office.
- Mail-in ballots must be received no later than Sept.7, 2018.

Voting online

- Go to *www.directvote.net/brmemc/* to access the login page of the official BRMEMC Ballot.
- Use **Member Number** and **Election Passcode** found on your mailed ballot.
- Follow carefully the online voting instructions.
- Online voting ends on Sept. 6, 2018.

Voting in person

- You can vote at the Annual Meeting on Sept. 8, beginning at 8 a.m.
- The Annual Meeting is at the Union County Schools Fine Arts Center.

If you have any problem voting online, please email *support@direct vote.net* or call 1 (866) 909-3549. If you have additional questions, please call (706) 379-3121, or for more information, log on to our website at *www.brmemc.com*.